

Clontarf Beach State School

ANNUAL REPORT 2017

Queensland State School Reporting

Inspiring minds. Creating opportunities. Shaping Queensland's future.

Every student succeeding. State Schools Strategy 2017-2021
Department of Education



Contact Information

Postal address:	PO Box 3225 Clontarf DC Clontarf 4019
Phone:	(07) 3897 5888
Fax:	(07) 3897 5800
Email:	principal@clonbeacss.eq.edu.au
Webpages:	Additional reporting information pertaining to Queensland state schools is located on the <u>My</u> <u>School</u> website and the <u>Queensland Government data</u> website.
Contact Person:	Leanne Odorico

School Overview

Clontarf Beach State School provides a Prep to Year 6 learning environment fostering individual academic excellence, social responsibility, community pride and respect for self and others. These core values are captured in the school motto of 'Learning Together for a Lifetime'. The Clontarf Beach State School community believes every child can learn and has a place in our learning community, education is for lifelong learning, there is an innate joy in learning and student learning outcomes improve through high expectations. We value a productive, efficient, flexible educational environment and understand the vital link between home and school in maximising children's learning potential. Our school achieves this vision by providing a strong and dedicated teaching team who are well trained, accountable and committed to ongoing professional learning and meeting the learning needs of our children. Teachers and School Leaders work together to provide a quality curriculum based upon data informed decisions to ensure the best possible outcomes for all students.

Clontarf Beach has a strong focus on Literacy, Numeracy and Oral Language as the essential foundations for learning. We provide for the needs of individuals through clearly defined learning goals and measurable outcomes by maintain a well-equipped school which caters for both curricular and extra-curricular needs. Clontarf Beach enjoys a well-designed physical education program, with focus around the school pool in the summer months. Our music program provides classroom music for all classes, instrumental music from Year 4, an award winning strings program from Year 3, an active choir and an accomplished school band. Clontarf Beach has a strong sense of school pride evidenced through personal presentation, attention to our school values and presentation of a clean and tidy school environment.

The school plays an important role in the community by being involved with local community organisations and a close association with our neighbouring schools as an active participant in the Peninsula Education Precinct which focuses on providing opportunities for our students to become dedicated and distinctive community members. We believe in a constructive and enthusiastic culture based on mutual respect and cooperation, incorporating a positive behaviour management program. At Clontarf Beach all members of the community strive to become Clontarf Stars - Safe, Tolerant, Academic, Respectful and Supportive. Our senior students are encouraged to become Senior Leaders who influence younger students in a positive manner. These leaders provide a clear student voice to school administration at regular meetings striving to implement improvements for the benefit of all. Clontarf Beach has an explicit improvement agenda which involves all stakeholders. The school is proud of the achievements of all members of our community.

At Clontarf Beach State School we aspire to be world class, ensuring all students are succeeding through continuous growth and the diverse opportunities we offer to develop the inner potential of our students. Through innovative practice we strive to equip our students with skills for success in a rapidly evolving future. Since its establishment in 1950 our school provides the highest quality education to generations of families on the Redcliffe Peninsula.



Principal's Foreword

Introduction

This Annual School Report offers an overview of Clontarf Beach State School's strategic direction and operations through 2017. It includes information about the school profile, priorities, values, trends and school highlights.

Clontarf Beach State School provides a quality education for all students. We provide excellence in education by maintaining high expectations, reflecting on practice and nurturing student development in a supportive school environment. We develop strong partnerships to engage with parents and the community. Our core business is the development of the academic, social, emotional and physical strengths of each student. Our school values the diversity in our student population and recognises the need to ensure success for all our students. We believe all students are competent and capable learners who have differing strengths and talents to be nurtured.

School Progress towards its goals in 2017

Explicit Improvement Priorities	Progress
Improve reading outcomes by focusing on teacher development to ensure a greater understanding of all the elements necessary to become a highly effective reader and implement successful pedagogical approaches to teaching reading.	Significant progress
Improve spelling outcomes by focusing on teacher development to ensure a deep understanding of all the elements necessary to become a highly effective speller and implement successful pedagogical approaches to spelling.	Significant progress
Improve oral language skills in Prep to Year 2 through targeted and timely early intervention.	Significant progress

Other Priorities	Progress
Improve outcomes through the analysis of student data to inform improvement strategies.	Significant progress
Implement the Australian Curriculum and ensure consistent understandings of standards.	Partially achieved. Further goals to be set to achieve higher results.
Develop partnerships with parents and the community to support improved learning opportunities.	Significant progress

Clontarf Beach State School has a strong learning culture forged through professional best practice and pivotal partnerships with families and the wider community and is well placed to continue to grow and thrive in 2018.

Future Outlook

Goals for 2018 are as follows:

Priorities	Actions
Developing successful learners by knowing and meeting their needs	 Analysing student data and planning for improvement Improving student attendance goal 94% Utilising Investing for Success Funding to support the needs of learners
Ensuring teacher quality by developing professional knowledge, practice and engagement	 Embedding Australian Curriculum Focusing on writing and numeracy outcomes Building staff capability through the use of the Master Teacher, Head of Curriculum and Performance Development Process Moderating with other schools to ensure consistency of standards
Leading teaching, learning improvement, innovation and change	 Developing Professional Learning Communities Embed coaching as the preferred model for professional learning



High standards in performance by knowing the data and responding	A A	Implementing an explicit improvement agenda focused on writing, mathematics and 'A' Standards of Achievement Continue to ensure a safe, supportive, engaging and disciplined learning environment
Engaging partners	A	Develop successful transition from the early years to Prep and from Primary to Junior Secondary Embedding sustainable community partnerships

Our School at a Glance

School Profile

Coeducational or single sex: Coeducational

Independent Public School: No.

Year levels offered in 2017: Prep Year - Year 6

Student enrolments for this school:

	Total	Girls	Boys	Indigenous	Enrolment Continuity (Feb – Nov)
2015	426	193	233	25	90%
2016	471	233	238	32	89%
2017	482	249	233	36	89%

Student counts are based on the Census (August) enrolment collection.

In 2017, there were no students enrolled in a pre-Prep** program.

Characteristics of the Student Body

Overview

Clontarf Beach State School is situated in the Redcliffe Peninsula and has no enrolment boundary so is able to draw from a wide geographical area including Clontarf, Humpybong, Redcliffe, Kippa Ring, Margate and Scarborough. Approximately 7.5% of our students identify as Indigenous, 7% have a language other than English spoke at home and students are frequently proficient in the spoken form of that second language. We focus on a culture of inclusion and valuing diversity. Well over 90% of students continuously meet behaviour expectations by demonstrating our school values of safety, tolerance, academic, respect and support.

Average Class Sizes

The following table shows the average class size information for each phase of schooling.

AVERAGE CLASS SIZES					
Phase	2015	2016	2017		
Prep – Year 3	22	23	23		
Year 4 – Year 6	27	25	25		
Year 7 – Year 10					
Year 11 – Year 12					



^{**} pre-Prep is a kindergarten program for Aboriginal and Torres Strait Islander children, living across 35 Aboriginal and Torres Strait Islander communities, in the year before school (https://qed.gld.gov.au/earlychildhood/families/pre-prep-indigenous).

Curriculum Delivery

Our Approach to Curriculum Delivery

Clontarf Beach State School offers a diverse range of learning opportunities for students.

- We have a well-developed core curriculum focused on eight learning areas: English, Mathematics, Human and Social Sciences, Science, The Arts, Technology, Health and Physical Education and Languages Other than English (Japanese).
- P-6 School Culture program targeting skill development for quality citizenship, understanding and enacting the school values: safety, tolerant, academic, respectful, supportive and personal wellbeing.
- Academic Talent Development Program for high achieving students including partnership programs with local high schools.
- Clontarf Beach State School embraces information technology throughout the school including STEM, Coding and Robotics.
- > Enrichments to School routine through camps (P-3 in school Twilight camps and Yr 4-6 off campus camps), excursions, incursions and visiting performances. These are planned to enrich particular units of work and learning skills.
- Japanese is taught to students in Years 5 and 6.
- Swimming lessons are part of Health and Physical Education (HPE) for all students in Term 4 and Yr 1-6 students in Term 1.

Co-curricular Activities

Clontarf Beach State School encourages children to participate in a wide variety of extracurricular programs in addition to the regular curriculum. These include:

- Senior Leader Program commencing Semester 2 Year 5
- School choir
- > Instrumental music program
- School Concert Band
- String Ensemble
- > Interschool sport competitions
- Lunchtime, before and after school interest clubs (chess, arts and craft, board games, coding, robotics, study)
- Visiting user-pays programs such as Swimming lessons and squad, Busy Beats (dance), Boot Camp and Auskick.

How Information and Communication Technologies are used to Assist Learning

Information and Communication Technologies (ICTs) are an integral part of the curriculum at Clontarf Beach State School. Each curriculum unit embeds a specific Technology focus where the use of technology can deepen, enrich students' learning experience. 100% of teaching staff offer students opportunities to engage with a range of digital resources to provide enriched and engaging learning experiences. Students interact with a diverse range of ICT resources, namely student laptops, IPads, IPods, interactive screens and voice recorders.

All teachers at Clontarf Beach State School had a strong commitment to working digitally through their use of virtual portals including:

- One School: C2C units, mark books, reporting and student management
- Computers for Teachers: all curriculum programs, induction packages, behaviour and student support resources are accessed through One Note
- > School Website: established and maintained through Website for School Program

Social Climate

Overview

Clontarf Beach State School has developed a supportive culture of all groups – students, parents, staff, volunteers and visitors. We are recognized in the broader community for providing safe and supportive classroom and playground environments. Students new to the school, are welcomed and fit in very easily to the school's routines and expectations. Teachers maintain child-centered and supportive classroom environments focused on the social and emotional development of their students.

Our five values are:

- ☆ Tolerance everyone has a place in our school
- Academic being the best learner you can be
- ☆ Respectful treating self and others with kindness, care and compassion
- ☆ Supportive helping others within our school community



These values underpin all decisions at Clontarf Beach and are the foundation for our way of working. We explicitly teach a range of positive behaviours and clear expectations. We are committed to ensuring all students, staff and members of our community can attend Clontarf Beach State School and be treated with respect and consideration. Some of the strategies in place include:

- Clontarf Culture Program: explicitly taught in every classroom and reinforced at fortnightly parades Explicit teaching of anti-bullying approaches: High 5, Bucket Filling, "Gentle hands, Kind words and Listening ears", Circle ☆
- ☆ Stellar Star awards for behaviour demonstrating the school values
- Celebration events for students who have met whole school expectations during each term ☆
- Clear and consistent processes for unacceptable behaviour
- Engagement in the Positive Behaviour for Learning Program

Parent, Student and Staff Satisfaction

Parent opinion survey

Performance measure			
Percentage of parents/caregivers who agree# that:	2015	2016	2017
their child is getting a good education at school (S2016)	71%	94%	91%
this is a good school (S2035)	71%	97%	88%
their child likes being at this school* (S2001)	71%	94%	97%
their child feels safe at this school* (S2002)	71%	97%	97%
their child's learning needs are being met at this school* (S2003)	86%	88%	91%
their child is making good progress at this school* (S2004)	64%	87%	86%
teachers at this school expect their child to do his or her best* (S2005)	93%	100%	94%
teachers at this school provide their child with useful feedback about his or her school work* (S2006)	79%	87%	85%
teachers at this school motivate their child to learn* (S2007)	71%	94%	88%
teachers at this school treat students fairly* (S2008)	69%	93%	88%
they can talk to their child's teachers about their concerns* (S2009)	79%	91%	91%
this school works with them to support their child's learning* (S2010)	79%	83%	88%
this school takes parents' opinions seriously* (S2011)	75%	87%	84%
student behaviour is well managed at this school* (S2012)	79%	81%	69%
this school looks for ways to improve* (S2013)	67%	97%	94%
this school is well maintained* (S2014)	93%	94%	94%

Student opinion survey

Performance measure			
Percentage of students who agree# that:	2015	2016	2017
they are getting a good education at school (S2048)	95%	97%	85%
they like being at their school* (S2036)	88%	93%	85%
they feel safe at their school* (S2037)	91%	92%	87%
their teachers motivate them to learn* (S2038)	94%	97%	92%
their teachers expect them to do their best* (S2039)	99%	99%	96%
their teachers provide them with useful feedback about their school work* (S2040)	93%	94%	89%
teachers treat students fairly at their school* (S2041)	81%	88%	79%
they can talk to their teachers about their concerns* (S2042)	88%	88%	83%



Performance measure			
Percentage of students who agree# that:	2015	2016	2017
their school takes students' opinions seriously* (S2043)	86%	83%	83%
student behaviour is well managed at their school* (S2044)	78%	81%	69%
their school looks for ways to improve* (S2045)	97%	96%	96%
their school is well maintained* (S2046)	92%	92%	80%
their school gives them opportunities to do interesting things* (S2047)	96%	94%	89%

Staff opinion survey

Performance measure			
Percentage of school staff who agree# that:	2015	2016	2017
they enjoy working at their school (S2069)	100%	100%	94%
they feel that their school is a safe place in which to work (S2070)	100%	97%	91%
they receive useful feedback about their work at their school (S2071)	93%	92%	94%
they feel confident embedding Aboriginal and Torres Strait Islander perspectives across the learning areas (S2114)	87%	95%	89%
students are encouraged to do their best at their school (S2072)	100%	100%	97%
students are treated fairly at their school (S2073)	100%	89%	94%
student behaviour is well managed at their school (S2074)	96%	79%	88%
staff are well supported at their school (S2075)	96%	95%	91%
their school takes staff opinions seriously (S2076)	93%	95%	94%
their school looks for ways to improve (S2077)	100%	100%	97%
their school is well maintained (S2078)	89%	89%	91%
their school gives them opportunities to do interesting things (S2079)	100%	97%	97%

^{*} Nationally agreed student and parent/caregiver items

Parent and community engagement

As their child's first educator parents are critical to their child's learning success. Clontarf Beach State School embraced parent and community engagement through:

- Parent, student, teacher learning conferences, verification meetings, individual support plan and stakeholder meetings for students requiring personalised planning to support access to learning
- Parent surveys and forums: feedback on key school initiatives and identified focus areas for improvement
- Parent information sessions: cyberbullying, successful transitioning to Prep, bully proofing CBSS, how to support your child with reading, spelling
- Volunteer programs: curriculum, social/emotional, extra curricula, leadership and community outreach programs and P&C meetings and events.

Respectful relationships programs

The school has developed and implemented a program or programs that focus on appropriate, respectful and healthy relationships. The Clontarf Culture program systematically teaches students the concepts of: Respecting oneself and others, Friendship, Accepting diversity and Conflict resolution and Self Regulation. Clontarf Culture in conjunction with High 5 and Circle Time provide a whole school foundation for a strong school culture of safety, tolerance and acceptance.

At Clontarf Beach State School all students are taught to use their High 5 to solve any problems arising at School. The High 5 processes are:

- Talk friendly state the behaviour that needs to change in a pleasant manner
- ☆ Talk firmly - state the behaviour that needs to change
- Ignore don't respond to the inappropriate behaviour (if you feel this is a safe strategy)
- Walk away towards an adult move yourself into a safe location with adult support



^{#&#}x27;Agree' represents the percentage of respondents who Somewhat Agree, Agree or Strongly Agree with the statement.

DW = Data withheld to ensure confidentiality.

Report – inform the nearest adult (duty staff, classroom teacher, Office, Administrator), immediately report to a staff member at any time when your safety is threatened.

The school has developed and implemented a program/or programs that focus on appropriate, respectful, equitable and healthy relationships.

School Disciplinary Absences

The following table shows the count of incidents for students recommended for each type of school disciplinary absence reported at the school.

SCHOOL DISCIPLINARY ABSENCES						
Туре	2015	2016	2017			
Short Suspensions – 1 to 10 days	29	15	26			
Long Suspensions – 11 to 20 days	0	2	2			
Exclusions	0	0	0			
Cancellations of Enrolment	0	0	0			

Environmental Footprint

Reducing the school's environmental footprint

Clontarf Beach State School is committed to reducing its carbon footprint. All staff and students are encouraged to recycle paper and cardboard which is collected by a paper recycling company on a regular basis. Curriculum units have an environmental focus on topics such as clean water, climate change and diminishing natural resources. Staff and students are encouraged to print only when necessary and to report dripping talks, leaking toilets, etc.

Solar panels assist in the reduction of electricity and a solar blanket is used to warm the school pool. Water tanks are also used to recycle water for the toilets and gardens.

ENVIRONMENTAL FOOTPRINT INDICATORS							
Years	Electricity kWh	Water kL					
2014-2015	143,882	635					
2015-2016	143,955	3,620					
2016-2017	161,775	3,218					

The consumption data is compiled from sources including ERM, Ergon reports and utilities data entered into OneSchool by each school. The data provides an indication of the consumption trend in each of the utility categories which impact on the school's environmental footprint.

School Funding

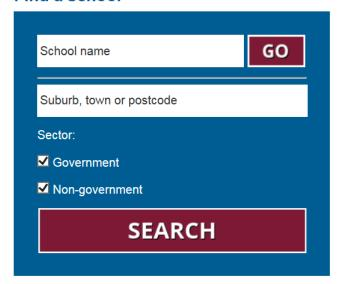
School income broken down by funding source

School income, reported by financial year accounting cycle using standardized national methodologies and broken down by funding source is available via the *My School* website at http://www.myschool.edu.au/.

To access our income details, click on the My School link above. You will then be taken to the My School website with the following 'Find a school' text box.



Find a school



Where it states 'School name', type in the name of the school you wish to view, select the school from the drop-down list and select <GO>. Read and follow the instructions on the next screen; you will be asked to confirm that you are not a robot then by clicking continue, you acknowledge that you have read, accepted and agree to the Terms of Use and Privacy Policy before being given access to the school's *profile* webpage.

School financial information is available by selecting 'School finances' in the menu box in the top left corner of the school's profile webpage. If you are unable to access the internet, please contact the school for a paper copy of income by funding source.



Workforce Composition

Staff composition, including Indigenous staff

2017 WORKFORCE COMPOSITION									
Description	Teaching Staff	Non-Teaching Staff	Indigenous Staff						
Headcounts	37	23	0						
Full-time Equivalents	33	13	0						

Qualification of all teachers

TEACHER* QUALIFICATIONS								
Highest level of qualification	Number of classroom teachers and school leaders at the school							
Doctorate	0							
Masters	4							
Graduate Diploma etc.**	5							
Bachelor degree	23							
Diploma	4							
Certificate	1							

^{*}Teaching staff includes School Leaders



^{**}Graduate Diploma etc. includes Graduate Diploma, Bachelor Honours Degree, and Graduate Certificate.

Professional Development

Expenditure On and Teacher Participation in Professional Development

The total funds expended on teacher professional development in 2017 were \$ 30,514.26.

The major professional development initiatives are as follows:

- > Pedagogical approaches for the effective teaching of Phonics
- Pedagogical approaches for the effective teaching of Reading
- Coaching: the preferred model for professional growth and leadership development at Clontarf Beach State School
- > Teacher collaboration: for consistent whole school curriculum implementation and moderation practices
- > Pedagogical approaches for the effective use of digital technologies to enrich learning experiences

The proportion of the teaching staff involved in professional development activities during 2017 was 100%.

Staff Attendance and Retention

Staff attendance

AVERAGE STAFF ATTENDANCE (%)									
Description 2015 2016 2017									
Staff attendance for permanent and temporary staff and school leaders.	96%	97%	97%						

Proportion of Staff Retained from the Previous School Year

From the end of the previous school year, 95% of staff was retained by the school for the entire 2017.

Performance of Our Students

Key Student Outcomes

Student Attendance

Student attendance

The table below shows the attendance information for all students at this school:

STUDENT ATTENDANCE 2017									
Description	2015	2016	2017						
The overall attendance rate* for the students at this school (shown as a percentage).	91%	92%	92%						
The attendance rate for Indigenous students at this school (shown as a percentage).	85%	92%	90%						

^{*}The student attendance rate is generated by dividing the total of full-days and part-days that students attended, and comparing this to the total of all possible days for students to attend, expressed as a percentage.

The overall student attendance rate in 2017 for all Queensland Primary schools was 93%.

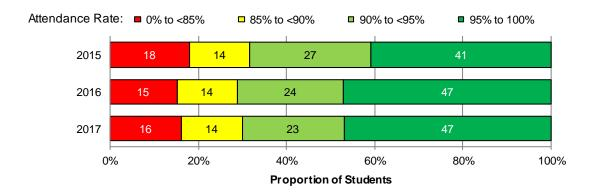


AVERAGE STUDENT ATTENDANCE RATE* (%) FOR EACH YEAR LEVEL													
Year Level	Prep	Year 1	Year 2	Year 3	Year 4	Year 5	Year 6	Year 7	Year 8	Year 9	Year 10	Year 11	Year 12
2015	92%	91%	91%	90%	93%	90%	93%						
2016	92%	94%	93%	93%	91%	92%	90%						
2017	94%	91%	93%	93%	94%	90%	90%						

^{*}Attendance rates effectively count attendance for every student for every day of attendance in Semester 1. The student attendance rate is generated by dividing the total of full-days and part-days that students attended, and comparing this to the total of all possible days for students to attend, expressed as a percentage.

Student Attendance Distribution

The proportions of students by attendance range:



Description of how non-attendance is managed by the school

Non-attendance is managed in state schools in line with the Department of Education procedures, *Managing Student Absences* and Enforcing Enrolment and Attendance at State Schools and Roll Marking in State Schools, which outline processes for managing and recording student attendance and absenteeism.

All class rolls were marked twice per day in accordance with DET policies and Clontarf Beach State School's Attendance Policy. Late arrivals and early departures were recorded through the Office with explanations recorded online with policy requirements. The school used Same Day SMS for student absences.

Rolls were checked daily by Office staff. Regular analysis of attendance data was monitored for 'at risk' attendance. Attendance letters were sent home to parents for unexplained absences and parents contacted after three consecutive unexplained absences or where a pattern of non-attendance was evident. If there was no satisfactory explanation provided parents or guardians, letters were sent home and these were followed-up by members of the school administration. At times, the Guidance Officer was involved in this process. All communication with parents regarding absences was recorded in One School. All families were supported on an individual basis to assist with any issues they were experiencing which contributed to their child not attending school.

Letters were sent home on a five week cycle highlighting the school's attendance target and their child's attendance rate during the last five week cycle. Regular communication regarding the expectations of "Every child at school attending every day" was made through the school newsletter and on parade.

Class teachers worked with their students to set attendance goals and follow up any unexplained absences.

NAPLAN

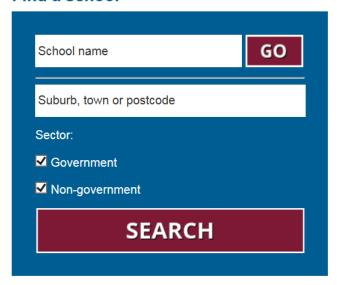
Our reading, writing, spelling, grammar and punctuation, and numeracy results for the Years 3, 5, 7 and 9 are available via the My School website at http://www.myschool.edu.au/.

To access our NAPLAN results, click on the My School link above. You will then be taken to the My School website with the following 'Find a school' text box.



DW = Data withheld to ensure confidentiality.

Find a school



Where it states 'School name', type in the name of the school you wish to view, select the school from the drop-down list and select <GO>. Read and follow the instructions on the next screen; you will be asked to confirm that you are not a robot then by clicking continue, you acknowledge that you have read, accepted and agree to the Terms of Use and Privacy Policy before being given access to the school's *profile* webpage.

School NAPLAN information is available by selecting 'NAPLAN' in the menu box in the top left corner of the school's profile webpage. If you are unable to access the internet, please contact the school for a paper copy of our school's NAPLAN results.

Conclusion

The goal of Clontarf Beach State School is to be world class, equipping all students with the learning and social skills essential for their future success in a positive, supportive and dynamic school community. As we reflect on our successes in 2017 we strive for continuous improvement in 2018 in partnership with our students, staff, parents and local community.

